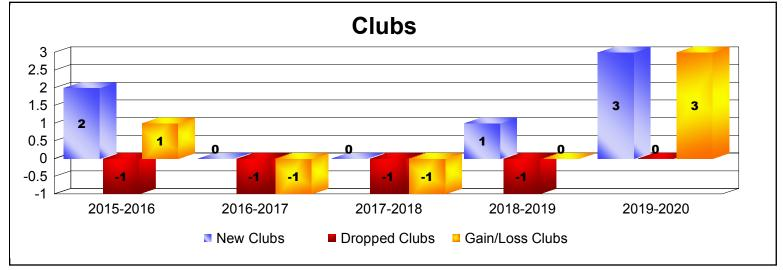
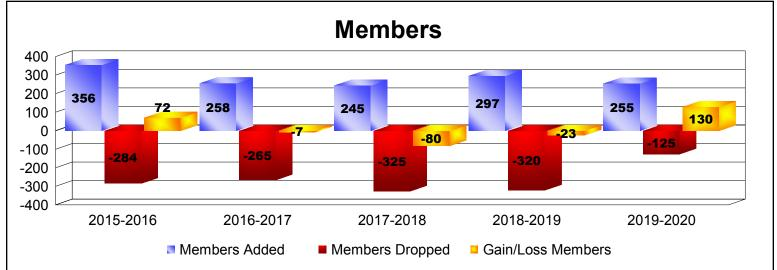
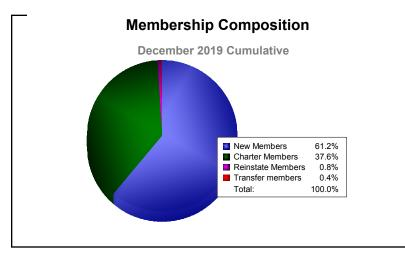
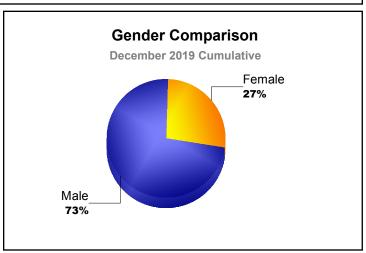
District 355 E As of December 2019 Cumulative

Year	New Clubs	Dropped Clubs	Gain/ Loss Clubs	New Members	Charter Members	Reinstate Members	Transfer Members	Total Member Added	Total Members Dropped	Gain/ Loss Members
2015-2016	2	-1	1	286	64	5	1	356	-284	72
2016-2017	0	-1	-1	255	0	3	0	258	-265	-7
2017-2018	0	-1	-1	229	0	14	2	245	-325	-80
2018-2019	1	-1	0	259	26	10	2	297	-320	-23
2019-2020	3	0	3	156	96	2	1	255	-125	130
Average	1	-1	0	237	37	7	1	282	-264	18









MBR0065 Page 1 of 1 1/6/2020 4:34:03AM